

Cree® PLCC2 1-in-1 SMD LED CLM1S-WKW Data Sheet

SMD LEDs are packaged in the industry-standard package. These LEDs have high-reliability performance and are designed to work under a wide range of environmental conditions. This high-reliability feature makes them ideally suited to be used under illumination-application conditions.

Their wide viewing angle makes these LEDs ideally suited for channel letter or general backlighting and illumination applications. The flat-top emitting surface makes it easy for these LEDs to mate with light pipes.



FEATURES

- Size (mm): 3.2 x 2.7
- Color Temperatures (K):
 - » Cool White: Min. (4600) / Typical (5500)
- Luminous Intensity (mcd):
 - » Cool White (355-1120)
- Viewing Angle: 120 degrees
- Lead-Free
- RoHS-Compliant

APPLICATIONS

- Light Strip
- Channel Letter



Absolute Maximum Ratings $(T_A = 25^{\circ}C)$

Items	Symbol	Absolute Maximum Rating	Unit
Forward Current	$I_{\scriptscriptstyle \sf F}$	25	mA
Peak Forward Current Note	${f I}_{\sf FP}$	100	mA
Reverse Voltage	$V_{_{\mathrm{R}}}$	5	V
Power Dissipation	$P_{_{\mathrm{D}}}$	100	mW
Operation Temperature	T_{opr}	-40 ~ +100	°C
Storage Temperature	T_{stg}	-40 ~ +100	°C
Junction Temperature	T ₁	110	°C
Junction/Ambient	R _{THJA}	450	°C/W
Junction/Solder Point	$R_{_{THJS}}$	300	°C/W

Note: Pulse width ≤ 0.1 msec, duty cycle $\leq 1/10$.

Typical Electrical & Optical Characteristics $(T_A = 25^{\circ}C)$

Characteristics	Symbol	Condition	Unit	Minimum	Typical	Maximum
Forward Voltage	V _F	$I_F = 20 \text{ mA}$	V		3.4	4.0
Reverse Current	I_R	$V_R = 5 V$	μA			10
Luminous Intensity	I_{V}	$I_F = 20 \text{ mA}$	mcd	355	600	
Chromaticity	x	$I_F = 20 \text{ mA}$			0.3100	
Coordinates	У	$I_F = 20 \text{ mA}$			0.3200	
50% Power Angle	2θ1/2	$I_F = 20 \text{ mA}$	deg		120	



Intensity Bin Limit ($I_F = 20 \text{ mA}$)

Cool White

Bin Code	Min. (mcd)	Max. (mcd)
Tb	355	450
Ua	450	560
Ub	560	710
Va	710	900
Vb	900	1120

Tolerance of measurement of luminous intensity is $\pm 10\%$.

VF Bin Limit ($I_F = 20 \text{ mA}$)

Cool White

Bin Code	Min. (V)	Max. (V)	
27	2.8	3.0	
28	3.0	3.2	
29	3.2	3.4	
2a	3.4	3.6	
2b	3.6	3.8	
2c	3.8	4.0	

Tolerance of measurement of VF is ± 0.05 V.

Color Bin Limit ($I_F = 20 \text{ mA}$)

Bin Code	Sub- bin	x	у
	Wa	0.2545	0.2480
		0.2633	0.2410
		0.2545	0.2245
		0.2450	0.2290
		0.2633	0.2410
	Wb	0.2720	0.2340
	VVD	0.2640	0.2200
W1		0.2545	0.2245
VV I		0.2545	0.2480
	Wc	0.2640	0.2670
	VVC	0.2720	0.2575
		0.2633	0.2410
		0.2633	0.2410
	Wd	0.2720	0.2575
		0.2800	0.2480
		0.2720	0.2340
	We	0.2640	0.2670
		0.2735	0.2860
		0.2808	0.2740
			0.2575
		0.2720	0.2575
	Wf	0.2808	0.2740
	VVI	0.2880	0.2620
W2		0.2800	0.2480
VV Z		0.2735	0.2860
	Wg	0.2830	0.3050
	wy	0.2895	0.2905
		0.2808	0.2740
		0.2808	0.2740
	Wh	0.2895	0.2905
	Wh	0.2960	0.2760
		0.2880	0.2620

Bin Code	Sub- bin	x	У	
	\A/ ;	0.2830	0.3050	
		0.2950	0.3210	
	Wj	0.2998	0.3028	
		0.2895	0.2905	
		0.2895	0.2905	
	Wk	0.2998	0.3028	
	VVK	0.3045	0.2865	
W3		0.2960	0.2760	
W 5		0.2950	0.3210	
	Wm	0.3070	0.3370	
	VVIII	0.3100	0.3150	
		0.2998	0.3028	
		0.2998	0.3028	
	Wn	0.3100	0.3150	
	VVII	0.3130	0.2970	
		0.3045	0.2865	
	Wp 0.31	0.3070	0.3370	
		0.3185	0.3485	
		0.3200	0.3270	
		0.3100	0.3150	
	Wq	0.3100	0.3150	
		0.3200	0.3270	
		0.3215	0.3075	
W4		0.3130	0.2970	
		0.3185	0.3485	
	Wr	0.3300	0.3600	
	VVI	0.3130 0.2970 0.3045 0.2865 0.3070 0.3370 0.3185 0.3485 0.3200 0.3270 0.3100 0.3150 0.3200 0.3270 0.3215 0.3075 0.3130 0.2970 0.3185 0.3485		
		0.3200	0.3270	
		0.3200	0.3270	
	Ws	0.3300	0.3390	
	VVS	0.3300	0.3180	
		0.3215	0.3075	

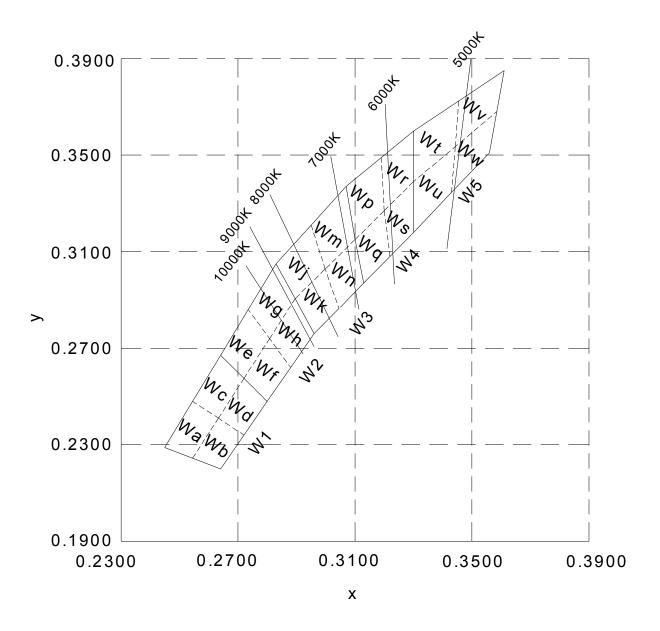
Bin Code	Sub- bin	x	у
	Wt	0.3300	0.3600
		0.3455	0.3725
		0.3443	0.3535
		0.3300	0.3390
	Wu	0.3300	0.3390
		0.3443	0.3535
		0.3430	0.3345
W5		0.3300	0.3180
VVS	Wv	0.3455	0.3725
		0.3610	0.3850
		0.3585	0.3680
		0.3443	0.3535
	Ww	0.3443	0.3535
		0.3585	0.3680
	VVVV	0.3560	0.3510
		0.3430	0.3345

Tolerance of measurement of the color coordinates is ± 0.01 .

www.cree.com/ledlamps



CIE Chromaticity Diagram





Order Code Table*

Color Kit Number		Viewing Angle	Luminous Intensity (mcd)		Color Bin Code
			Min.	Max.	
Cool white	CLM1S-WKW-CTbVb153	120	355	1120	W1,W2,W3,W4,W5

Notes:

- The above kit numbers represent order codes that include multiple intensity-bin and color-bin codes. Only one intensity-bin code and one color-bin code will be shipped on each reel. Single intensity-bin code and single color-bin codes will not be orderable.
- Please refer to the "Cree LED Lamp Reliability Test Standards" document for reliability test conditions.
- Please refer to the "Cree LED Lamp Soldering & Handling" document for information about how to use this LED product safely.

www.cree.com/ledlamps



Graphs

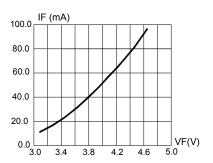


FIG.1 FORWARD CURRENT VS. FORWARD VOLTAGE.

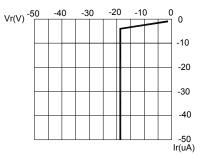


FIG.3 REVERSE CURRENT VS. REVERSE VOLTAGE.

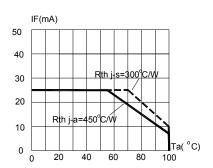


FIG.5 MAXIMUM FORWARD DC CURRENT VS AMBIENT TEMPERATURE (Tjmax=110 $^{\circ}$ C)

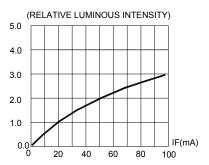


FIG.2 RELATIVE LUMINOUS INTENSITY VS. FORWARD CURRENT

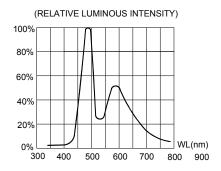


FIG.4 RELATIVE LUMINOUS INTENSITY VS.

WAVELENGTH.

50% Power Angle: 120 (RELATIVE LUMINOUS INTENSITY)

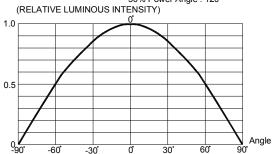


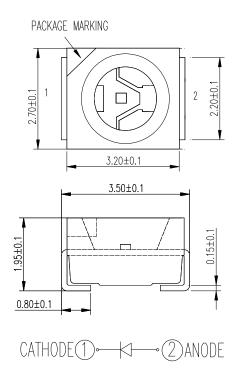
FIG.6 FAR FIELD PATTERN

The above data are collected from statistical figures that do not necessarily correspond to the actual parameters of each single LED. Hence, these data will be changed without further notice.



Mechanical Dimensions

All dimensions are in mm.



Notes

RoHS Compliance

The levels of environmentally sensitive, persistent biologically toxic (PBT), persistent organic pollutants (POP), or otherwise restricted materials in this product are below the maximum concentration values (also referred to as the threshold limits) permitted for such substances, or are used in an exempted application, in accordance with EU Directive 2002/95/EC on the restriction of the use of certain hazardous substances in electrical and electronic equipment (RoHS), as amended through April 21, 2006.

Vision Advisory Claim

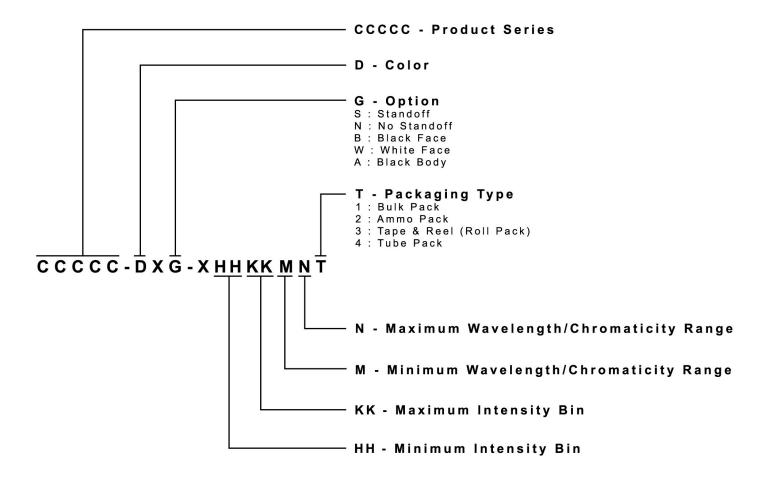
Users should be cautioned not to stare at the light of this LED product. The bright light can damage the eye.



Kit Number System

Cree LED lamps are tested and sorted into performance bins. A bin is specified by ranges of color, forward voltage, and brightness. Sorted LEDs are packaged for shipping in various convenient options. Please refer to the "Cree LED Lamp Packaging Standard" document for more information about shipping and packaging options.

Cree LEDs are sold by order codes in combinations of bins called kits. Order codes are configured in the following manner:



www.cree.com/ledlamps



Packaging

- The boxes are not water-resistant, and they must be kept away from water and moisture.
- The LEDs are packed in cardboard boxes after packaging in normal or anti-electrostatic bags.
- Cardboard boxes will be used to protect the LEDs from mechanical shocks during transportation.
- The reel pack is applied in SMD LED.
- Max 2000 pcs per reel.

